

# **South Somerset District Council**

# Summary of Accounts 2014/15

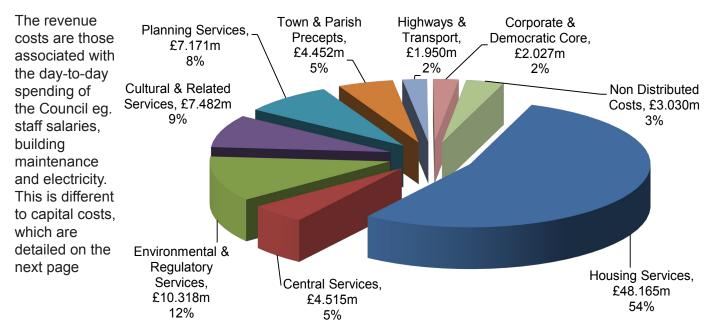
A simplified picture of the Council's 2014/15 Statement of Accounts

We would welcome any comments you have on the Summary of Accounts. Please call the number below or email <a href="mailto:accountancy@southsomerset.gov.uk">accountancy@southsomerset.gov.uk</a>

A full copy of the Council's 2014/15 accounts is available on request or from the Council's website - <a href="www.southsomerset.gov.uk">www.southsomerset.gov.uk</a> Please telephone 01935 462462 if you wish to be sent a copy

## Where the money goes:

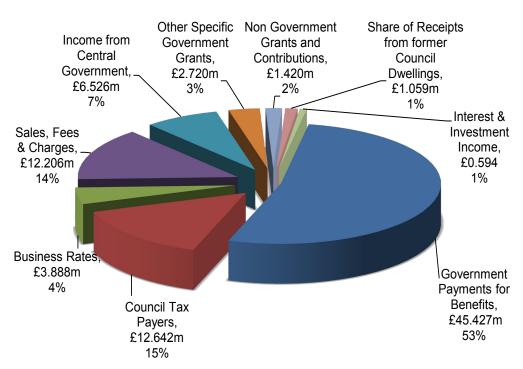
We spent £89.110 million on running services. These costs are included in our revenue account, which shows the costs incurred between 1st April 2014 and 31st March 2015. This is summarised in the pie chart below:



Notes: Corporate & Democratic Core include the costs of the activities of Members in their democratic role and of providing the infrastructure to provide Council services. Non distributed costs includes costs that are unique to a local authority such as accumulated absences, and those costs not directly associated to a particular service eg. pension costs

## Where the money comes from:

The chart below shows where South Somerset District Council obtained its gross income of £86.482 million during 2014/15.



Deducting the income of £86.482 million from the expenditure of £89.110 million leaves a net deficit of £2.628 million.

The Government payments for Benefits are ringfenced for Benefit Payments that we make. This leaves £41.055 million available for expenditure on council services.

The rate of Business
Rates per property is set
by Central Government.
SSDC collect this from
local businesses. 50%
is paid over to Central
Government and then
redistributed across the
country based on the
adult population. SSDC
retained 40%, 9% is
paid to Somerset County
Council and 1% is paid to
Devon & Somerset Fire &
Rescue.

## Capital Expenditure:

Capital Expenditure is long term investments made by the council on upgrading and improving assets such as buildings and purchasing vehicles. The following table outlines the capital expenditure incurred during 2014/15:

Туре	Description	2014/15 Actual £'000
Finance & Corporate Services	Council-wide projects Information technology systems	301 208
<del>Del vices</del>	Total Finance and Corporate Services	509
Economy	Affordable Housing Buildings at Risk	453 8
	Total Economy	461
Communities	Area Committee projects Market Town Visions Other communities projects Market House, Castle Cary	99 62 51 12
	Total Communities	224
Environment	Disabled Facilities Grants Enhancements & Adoption to Council buildings Car Parks Enhancements Empty property & HMO grants & home repairs assistance Other Environement Projects Burial projects Loan Scheme for Somerset Dealing with Flooding Aftermath Birchfield Sewer Pollution, Yeovil	611 399 290 242 141 57 50 30
	Total Environment	1,822
Health & Well-being	Yeovil Country Park Projects Sports Grants Community play schemes and Youth Facilties Octagon Theatre Grants for parishes with play areas Multi Use Games Area Golderstones & Wincanton Sports Centre 10 Years Plan Synthetic Grass Hockey Pitch	342 131 116 59 55 45 31
	Total Health & Well-being	784
	Total Capital spend in 2014/15	3,800
	Note: Explanation of individual projects is available if required	

#### Capital expenditure was financed from:

	£'000
Capital Receipts	1,938
Capital Fund	803
Capital grants from non government funding partners	604
Capital grants from central government	455
Gross Capital spend in 2014/15	3,800

### What are we worth:

What the Council owns and is owed:

Net Assets	31 March 2015 £'000
Buildings, Land and Equipment owned by the Council	59,510
Stock	90
Cash in Bank and Investments	48,429
Money owed to the Council (Long and Short-term Debtors)	5,731
Money owed by the Council (Creditors, Provisions, Finance	(10,658)
Leases and Developers Contributions)	
Money owed by the Council relating to the Pension Scheme	(80,302)
Total Assets less total Liabilities	22,800

What SSDC is Worth:	31 March 2015 £'000
Usable Reserves	52,720
Unusable Reserves	50,382
Pensions Reserve	(80,302)
Total Reserves and Balances	22,800

(items in brackets represent council liabilities)

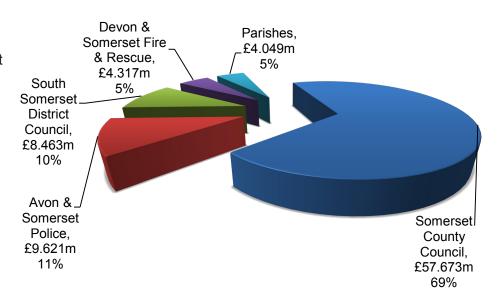
At the end of the year we draw up a balance sheet that shows how much SSDC's land and buildings are worth, what is owed to others, what others owe us and how much cash we have

Usable Reserves are those that can be applied to fund expenditure or reduce local taxation. Unusable Reserves are for technical adjustments for non-current assets, financial instruments, retirement and employee benefits.

## Council Tax facts and figures:

Description	2013/14	2014/15
Population of South Somerset	163,900	164,600
Collection of Council Tax in year	97.40%	97.03%
Value of Direct Debits	£64.871m	£67.109m
% Collected by Direct Debit	76.73%	77.73%

As a precepting (billing) authority we have to collect Council Tax on behalf of Somerset County Council, Avon & Somerset Police, Devon & Somerset Fire & Rescue and the Parish Councils within our district (we have no control over these authorities' expenditure). The most economical way of collecting this is by Direct Debit.



#### Statement from Assistant Director, Finance & Corporate Services

The council's Statement of Accounts has been prepared in accordance with the Accounting Code of Practice and has received an unqualified opinion. The figures in this summary were compiled having regard to proper accounting practices